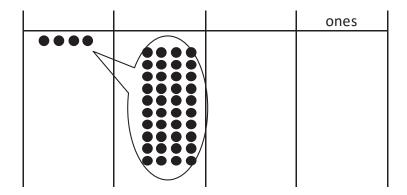


Name	Date	

Use the disks in the place value chart below to complete the following problems:



- 1. Label the place value chart.
- 2. Tell about the movement of the disks in the place value chart by filling in the blanks to make the following equation match the drawing in the place value chart:

3. Write a statement about this place value chart using the words 10 times as many.

name Date	Name	Date
-----------	------	------

- 1. Fill in the blank to make a true number sentence. Use standard form.
 - a. (4 ten thousands 6 hundreds) × 10 = _____
 - b. (8 thousands 2 tens) ÷ 10 = _____
- 2. The Carson family saved up \$39,580 for a new home. The cost of their dream home is 10 times as much as they have saved. How much does their dream home cost?



Na	ame	Date
1.	In the spaces provided, write the following units in standard form. appropriate.	Be sure to place commas where
	a. 9 thousands 3 hundreds 4 ones	
	b. 6 ten thousands 2 thousands 7 hundreds 8 tens 9 ones	
	c. 1 hundred thousand 8 thousands 9 hundreds 5 tens 3 ones	
2.	Use digits or disks on the place value chart to write 26 thousands 1	3 hundreds.

millions	hundred thousands	ten thousands	thousands	hundreds	tens	ones

How many thousands are in the number you have written? _____

Nan	lame					Date		
1.	Use the place value chart below to complete the following:							

- a. Label the units on the chart.
- b. Write the number 800,000 + 6,000 + 300 + 2 in the place value chart.
- c. Write the number in word form.

2. Write one hundred sixty thousand, five hundred eighty-two in expanded form.



Name	ם	Date	

1. Four friends played a game. The player with the most points wins. Use the information in the table below to order the number of points each player earned from least to greatest. Then, name the person who won the game.

Player Name	Points Earned
Amy	2,398 points
Bonnie	2,976 points
Jeff	2,709 points
Rick	2,699 points

- 2. Use each of the digits 5, 4, 3, 2, 1 exactly once to create two different five-digit numbers.
 - a. Write each number on the line, and compare the two numbers by using the symbols < or >. Write the correct symbol in the circle.



b. Use words to write a comparison statement for the problem above.

Name ____ Date____

1. Fill in the empty boxes to complete the pattern.

468,235			471,235	472,235	
	ļ	ļ			

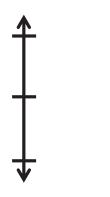
Explain in pictures, numbers, or words how you found your answers.

2. Fill in the blank for each equation.

3. The population of Rochester, NY, in the 2000 Census was 219,782. The 2010 Census found that the population decreased by about 10,000. About how many people lived in Rochester in 2010? Explain in pictures, numbers, or words how you found your answer.



1. Round to the nearest thousand. Use the number line to model your thinking.







2. It takes 39,090 gallons of water to manufacture a new car. Sammy thinks that rounds up to about 40,000 gallons. Susie thinks it is about 39,000 gallons. Who rounded to the nearest thousand, Sammy or Susie? Use pictures, numbers, or words to explain.

Date_____

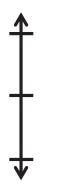
1. Round to the nearest tenthousand. Use the number line to model your thinking.



a. 35,124≈_____

b. 981,657 ≈ _____

2. Round to the nearest hundred thousand. Use the number line to model your thinking.



a. 89,678≈_____

b. 999,765 ≈ _____

3. Estimate the sum by rounding each number to the nearest hundred thousand.

257,098 + 548,765 ≈ _____

Na	me		Date	
1.	Round 765,903 to the given p	place value:		
	Thousand _			
	Ten thousand _			
	Hundred thousand _			

2. There are 16,850 Star coffee shops around the world. Round the number of shops to the nearest thousand and ten thousand. Which answer is more accurate? Explain your thinking using pictures, numbers, or words.



Na	nme	Date
1.	There are 598,500 Apple employees in the United States. a. Round the number of employees to the given place value.	
	thousand:	
	ten thousand:	
	hundred thousand:	

2. A company developed a student survey so that students could share their thoughts about school. In 2011, 78,234 students across the United States were administered the survey. In 2012, the company planned to administer the survey to 10 times as many students as were surveyed in 2011. About how many surveys should the company have printed in 2012? Explain how you found your answer.



b. Explain why two of your answers are the same.

Name

- Date_____
- 1. Solve the addition problems below using the standard algorithm.

2. The office supply closet had 25,473 large paper clips, 13,648 medium paper clips, and 15,306 small paper clips. How many paper clips were in the closet?

	5 .	
Name	Date	
		

Model the problem with a tape diagram. Solve and write your answer as a statement.

In January, Scott earned \$8,999. In February, he earned \$2,387 more than in January. In March, Scott earned the same amount as in February. How much did Scott earn altogether during those three months? Is your answer reasonable? Explain.



Date _____

- 1. Use the standard algorithm to solve the following subtraction problems.
 - 8, 5 1 2 a. -2,501

b. 18,042 - 4,122

c. 8,072 -1,561

Draw a tape diagram to represent the following problem. Use numbers to solve. Write your answer as a statement. Check your answer.

2. What number must be added to 1,575 to result in a sum of 8,625?

Name	Date	

Use the standard algorithm to solve the following subtraction problems.

Draw a tape diagram to represent the following problem. Use numbers to solve, and write your answer as a statement. Check your answer.

3. A doughnut shop sold 1,232 doughnuts in one day. If they sold 876 doughnuts in the morning, how many doughnuts were sold during the rest of the day?



Name	Date

Draw a tape diagram to model each problem and solve.

2. A construction company was building a stone wall on Main Street. 100,000 stones were delivered to the site. On Monday, they used 15,631 stones. How many stones remain for the rest of the week? Write your answer as a statement.



Na	me Date	Date	
	parterback Brett Favre passed for 71,838 yards between the years 1991 and 2011. His all-time high was 413 passing yards in one year. In his second highest year, he threw 4,212 passing yards.		
1.	About how many passing yards did he throw in the remaining years? Estimate by rounding each value the nearest thousand and then compute.	to	
2.	Exactly how many passing yards did he throw in the remaining years?		
3.	Assess the reasonableness of your answer in (b). Use your estimate from (a) to explain.		



Name	Date
Draw a tape diagram to represent each problem. Use numbers to statement.	solve, and write your answer as a
A mixture of 2 chemicals measures 1,034 milliliters. It contains so Chemical B. How much less of Chemical A than Chemical B is in the	



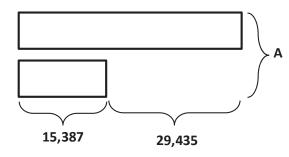
Name	Date
Draw a tape diagram to represent the problem. Use numbers to solve,	and write your answer as a statement.
Park A covers an area of 4,926 square kilometers. It is 1,845 square kilo Park C is 4,006 square kilometers larger than Park A.	ometers larger than Park B.

1. What is the area of all three parks?

2. Assess the reasonableness of your answer.

Using the diagram below, create your own word problem. Solve for the value of the variable.

1.



2. Using the equation below, draw a tape diagram and create your own word problem. Solve for the value of the variable.

